



# **BTS 84**

Floor spring

## The economic double action floor spring

### Special shallow design optional hold-open.

The DORMA BTS 84 is a double action floor spring which has been specially developed for the aluminium and toughened glass door industries.

This unit is intended to complement our internationally acclaimed RTS concealed overhead door closer by giving the shopfitting industry the option of a DORMA quality floor spring designed for their particular purpose. The BTS 84 has many of the features of the other DORMA BTS closers with the addition of reduced depth and an array of accessories designed for the aluminium door fabricator and toughened glass door manufacturer.

Certified to ISO 9001.

Technical Data		BTS 84					
Spring strength		EN 2	EN 3	EN 4			
Standard and	up to 850 mm	•	_	_			
external doors1)2)	up to 950 mm	_	•	_			
	up to 1100 mm	_	_	•			
Closing speed varia							
by valve adjustment	•	•	•				
Backcheck		_	_	_			
Delayed action		_	_	_			
Hold-open point	90°	0	0	0			
Weight in kg, appro	5.0	5.0	5.0				
Dimensions in mm	306	306	306				
	108	108	108				
	40	40	40				
Door closer tested t	•	•	•				
C € mark for building (products with factor hold-open do not call	_	•	•				

- Yes − No Option
- Concealed unit for invisible installation.

For the architect/specifier

- Minimum floor recess dimension.
- Proven, robust unit for door weights up to 100 kg.

#### For the user

- Thermoconstant smooth operation.
- High mechanical efficiency for easy door opening.
- Optional single point holdopen
- <sup>1)</sup> For applications involving particularly high or heavy doors, and doors which have to close against wind or draught conditions, the next larger closer size or the DORMA BTS 80 should be selected.
- $^{\rm 2)}$  Max. opening 130°. Door stop necessary for doors which can open further than 130°.

#### For the installer

Plus points
For the trade

money.

• Easy installation thanks to shallow design.

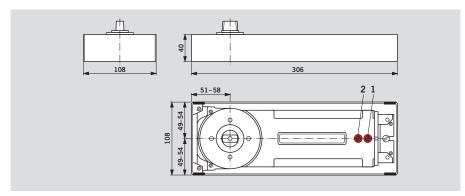
Outstanding value for

Also available with stron-

special requirements.

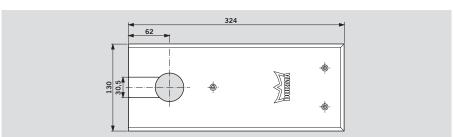
ger and weaker springs for

- Easy to adapt to individual requirements with dual valve control 130° to 0° and 130° to 20°.
- Interchangeable spindle inserts available to suit site conditions.
- 1 Valve for closing speed adjustment 130° 0°
- 2 Valve for increasing closing speed 130° 20°



#### Universal cover plate

available in stainless steel or satin brass.





#### Standard and optional functions

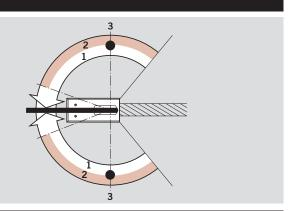
#### Closing ranges

The floor spring has two controlled closing ranges: Valve  $1:130^{\circ} - 0^{\circ}$  sweep Valve 2: Increases the closing speed between  $130^{\circ}$  and  $20^{\circ}$ .

#### Hold-open

With the hold-open (optional extra), the door can be held at an angle of 90°.

- 1 First adjusting closing range  $(130^{\circ} - 0^{\circ})$
- 2 Second adjusting closing range (130° - approx. 20°)
- 3 Hold open at 90° (optional extra)



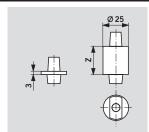
#### Accessories

#### Applications and fixing instructions, door straps and top centres

See Technical Information "Floor spring accessories".

#### Extended spindle insert

Spin Exter		Dimension "X" (Door Clearance)								
Standard		8	mm							
5	mm	13	mm							
7.5	mm	15.5	mm							
10	mm	18	mm							
12.5	mm	20.5	mm							
15	mm	23	mm							
20	mm	28	mm							
25	mm	33	mm							
30	mm	38	mm							
35	mm	43	mm							
40	mm	48	mm							
45	mm	53	mm							
50	mm	58	mm							



NOTE: Closer and bottom strap must be installed per fixing instructions for door clearances shown to be valid. Closers with extended spindle inserts are used with tresholds, carpeted floors, terazzo pans or in cases where more clearance between door and floor is required. Surface finish: Zinc plated.



#### DORMA 2300 Sealing Compound

For filling the cavities between the floor spring body and the cement box to prevent moisture penetration (mandatory according to e.g. VOB regulations for wet rooms).

Options and accessories																		
Floor spring BTS 84 including cement box and standard spindle insert	Floor spring BTS 84 including cement box without spindle insert	45200401 O normal	45200402 CI	7,5 500403 42500403		ded s 12,5 12,5	1	ii 0 90400254	1sert 25 20040254	45200414 8 (a)	tens 30 80400254	n 55 60 403	45200410 m	1	45200412 6	Universal of Stainless steel	Satin brass	Sealing compound 2300 0.5 kg
Standard		45	45	45	45	45	45	45	45	45	45	45	45	45	45	46700022	46700023	45090086
EN 2 81125002	EN 2 81125001	#	#	#	#	#	#	#	#	#	#	#	#	#	#	#	#	#
EN 3 81110002	EN 3 81110001	#	#	#	#	#	#	#	#	#	#	#	#	#	#	#	#	#
EN 4 81100002	EN 3 81100001	#	#	#	#	#	#	#	#	#	#	#	#	#	#	#	#	#
with hold-open 90°																		
EN 2 81225002	EN 2 81225001	#	#	#	#	#	#	#	#	#	#	#	#	#	#	#	#	#
EN 3 81210002	EN 3 81210001	#	#	#	#	#	#	#	#	#	#	#	#	#	#	#	#	#
EN 4 81200002	EN 4 81200001	#	#	#	#	#	#	#	#	#	#	#	#	#	#	#	#	#

# = Accessory

#### Specification text

Floor spring for double action doors, with hydraulic fully controlled closing from approx. 130°; including cement box and removeable spindle insert.

#### Size □ EN 2

□ EN 3 □ EN 4

#### Models

 $\square$  Standard ☐ Hold-open 90°

#### Accessories

- ☐ Universal cover plate ☐ Stainless steel
- $\hfill\square$  Satin brass
- ☐ Extended spindle insert,

. . . mm extended ☐ Sealing compound Make: DORMA BTS 84



DORMA GmbH + Co. KG DORMA Platz 1 D-58256 Ennepetal Phone +49 2333 793-0 Fax +49 2333 793-4950